

## STELO



Extruded EN AW-6060 aluminium profile.

Die-cast EN AB-44100 aluminium housing (copper free) with high corrosion resistance.

Transparent polycarbonate diffuser (opal diffuser on request).

Stainless steel screws.

Luminaire hard wired with H07RN-F cable.

Inspection door perfectly flush with the pole surface.

Connection box with fuses. Silicone gaskets.

**Double powdered paint** in 3 step process:

- surface treatment containing ceramic nano particles (Bonderite);
- \_ epoxy primer paint;
- polyester powder paint with high resistance against UV rays and harsh weather conditions.

## Lamp not included.

IP65

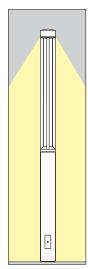
CLASS II 🗆

IK 10



## COLOURS:

Aluminium grey (code .14)



The light distribution is in accordance with light pollution regulations.




**ON REQUEST FIXING BASE**Base 300x300mm
Spacing 200x200mm
Holes for M16



S.4129 FLANGE ACCESSORY

Ø 195mm h 800mm flange to be fixed in concrete with stainless steel screws for fixing in the ground. SIMES STELO

## TRANSPARENT POLYCARBONATE DIFFUSER



S.4120W [

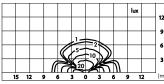
3000K 4100lm

With led white 3000K 4100Im Rated luminaire luminous flux 1921Im Rated input power 37W 240V

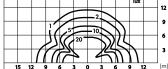
S.4121

For lamp HIT-CRI 70W G12 6600lm Rated luminaire luminous flux 4884lm Rated input power 84W 240V









Version with opal polycarbonate diffuser on demand. NOTE: the light distribution will be modified